1	Pre- and post-oviposition behavioural strategies to protect eggs against
2	extreme winter cold in an insect with maternal care
3	Jean-Claude Tourneur ¹ , Claire Cole ² , Jess Vickruck ³ , Simon Dupont ⁴ and Joël Meunier ^{4*}
4	¹ Département des Sciences Biologiques, Université du Québec à Montréal, 141 Avenue du
5	Président-Kennedy, Montréal, Québec, H2X 1Y4, Canada
6	² Wilfred Avenue, Fredericton, New Brunswick, E3B 9R9, Canada
7	³ Fredericton Research and Development Centre, Agriculture and Agri-Food Canada, 95
8	innovation Rd, Fredericton, New Brunswick, E3B 4Z7, Canada
9	⁴ Institut de Recherche sur la Biologie de l'Insecte (IRBI), Unité mixte de recherche 7261,
10	Centre national de la recherche scientifique, Université de Tours, Tours, France
11	* Corresponding author: joel.meunier@univ-tours.fr

ABSTRACT

12

13

14

15

16

17

18

19

20

21

22

23

24

25

26

27

28

29

30

31

32

33

34

Depositing eggs in an area with adequate temperature is often crucial for mothers and their offspring, as the eggs are immobile and therefore cannot avoid exposure to sub-optimal temperatures. However, the importance of temperature on oviposition site selection is less clear when mothers can avoid these potential adverse effects by both moving their eggs after oviposition and providing other forms of egg care. In this study, we addressed this question in the European earwig, an insect in which mothers care for the eggs during several months in winter, often moving them during this period. We set up 60 females from two random natural populations (as this species often exhibits population-specific life-history traits and behaviours) under controlled thermal gradients, and recorded the temperature at which they built their nests, tested whether they moved their eggs after an experimental temperature change, and measured the effects on egg development and hatching rate. Our results demonstrate that females indeed select oviposition sites according to temperature, and can move their eggs to reach warmer temperatures. We also show that these warmer temperatures are necessary to ensure egg hatching. Although this set of behavioural thermoregulations is present in the two tested populations, we found a population-specific modality of expression. These included the range of temperatures explored before oviposition, temperature selected at oviposition and dynamics of egg transport following a temperature change. Overall, our study sheds light on a new post-oviposition strategy in female insects that overwinter with their eggs for coping with temperature changes. More generally, it also reveals that egg care and/or egg transport do not prevent behavioural thermoregulation via oviposition site selection and highlights the diversity of behaviours that insects can adopt to enhance their tolerance to global climate change.

Keywords: Dermaptera, Egg brooding, Overwinter, Parental care, Thermal preferences

INTRODUCTION

35

36

37

38

39

40

41

42

43

44

45

46

47

48

49

50

51

52

53

54

55

Oviposition site selection shapes the fitness of most oviparous species (Thompson 1988; Refsnider and Janzen 2010; Meunier et al. 2022). This is because choosing the right place to deposit eggs typically provides direct and indirect benefits to egg-laying females, their current eggs, and their future juveniles. This behaviour may first limit the high risk of predation on adult females that is inherent to their lack of mobility during oviposition and favour their direct access to specific food sources necessary for oviposition. For instance, females of the water strider Aquarius paludum insularis (Motoschulsky, 1866) avoid ovipositing in sites containing a predator attacking adults only (Hirayama and Kasuya 2013), while females of the orange tip butterfly Anthocharis cardamines (Linnaeus, 1758) deposit eggs on plants that have high nutritional value for adults but poor nutritional value for their larvae (Courtney 1981). Oviposition site selection can also provide direct benefits to eggs by limiting the risks of predators finding the eggs or eggs drying out. In the aquatic beetles Hydroporus incognitus Sharp, 1869 and H. nigrita (Fabricius, 1792), for example, females select waters where no fish can predate on their eggs (Brodin et al. 2006), while in the damselfly Lestes macrostigmata (Eversmann, 1836) females prefer to lay their eggs on plants growing in the deeper parts of temporary ponds to minimize the risk of future egg desiccation (Lambret et al. 2018). Finally, oviposition site selection can help future offspring by favouring proximity to suitable habitats and providing direct access to resources necessary for juveniles. This is the case in the sandpaper frog Lechriodus fletcher (Boulenger, 1890) and several lady beetle species, where females choose oviposition sites that contain the largest quantities of nutritive resources for their future larvae (Sicsú et al. 2020; Gould et al. 2021).

The effect of temperature on egg development and survival is another potential driver of oviposition site selection by females. Exposure to extreme temperatures can indeed damage living organisms of all ages through alterations in their physiology, immunity and behaviour, which may overall reduce their fitness and/or lead to premature death (Hance et al. 2007; Dillon et al. 2009; Fey et al. 2015; Filazzola et al. 2021). These effects can be particularly strong in eggs because they are immobile and thus unable to escape from environmental temperatures, their shell often provides limited thermal protection, and the development and survival of embryos (contained in eggs) are generally sensitive to subtle changes in surrounding temperatures (Wang et al. 2010; Nicolai et al. 2013; Mortola and Gaonac'h-Lovejoy 2016; Cordero et al. 2018; Yang et al. 2018). As a result, females of many species select oviposition sites according to optimal temperatures for their eggs, such as in the toad-headed agama lizard *Phrynocephalus przewalskii* Strauch, 1876 (Li et al. 2018), the solitary red mason bee *Osmia bicornis* (Linnaeus, 1758) (Ostap-Chec et al. 2021), or the flatrock spiders *Hemicloea major* (Koch, 1875) (Pike et al. 2012).

By contrast, the importance of temperature for oviposition site selection becomes less clear when mothers can transport their eggs from one location to another, as it may allow them to secondarily adjust the temperature of their eggs throughout development. This transport, included in a broader phenomenon called egg brooding in insects (Machado and Trumbo 2018), is known to allow parents to limit the risk of egg predations or promote egg oxygenation in aquatic species. For instance in the golden egg bug *Phyllomorpha laciniata* (Villers, 1789), females lay their eggs on conspecifics whose mobility improves the avoidance of egg parasitoids (Carrasco and Kaitala 2009). Similarly, in the water bug *Abedus herbeti* Hidalgo, 1935 females lay their eggs on the males' back, which then move (with the eggs) to ensure that they receive a proper level of oxygenation (Smith 1997). However, whether active

egg transport (e.g. parents actively moving their eggs from one location to another) could be an adaptive behaviour by which mothers adjust the thermal needs of the embryo during development remains unexplored. Yet, this process could operate in the European earwig Forficula auricularia Linnaeus, 1758. In this complex of cryptic species (Wirth et al. 1998; González-Miguéns et al. 2020) that can be found on almost all continents (Lamb and Wellington 1975; Guillet, Josselin, et al. 2000; Quarrell et al. 2018; Hill et al. 2019), females usually lay their eggs just before or during winter, and then remain with their eggs several weeks or months until they hatch (Lamb 1976; Gingras and Tourneur 2001). During this period, females provide extensive forms of egg care including, for instance, grooming behaviours to remove pathogens, the application of chemical compounds on eggshells to improve resistance against desiccation (Liu et al. 1997; Boos et al. 2014), and fierce protection against predators (Thesing et al. 2015; Van Meyel et al. 2019). Moreover, females are frequently observed transporting their eggs from one location to another by holding them individually between their mouthparts (Diehl and Meunier 2018; Meunier et al. 2020).

Recent results and observations suggest that earwig eggs could benefit from temperature-dependent oviposition site selection and temperature-dependent maternal transport during development. First, the duration of egg development in winter varies from three weeks (e.g. in Southern Europe) to several months (e.g. in North America) (Ratz et al. 2016; Tourneur 2018). This suggests that eggs could be exposed to extremely low (and damaging) temperatures for a very long time if females do not select the oviposition site accordingly and/or do not transport the eggs during development. Second, a recent study shows that prolonging egg exposure to cold (5°C) for 15-day during winter delays the hatching date and development of juveniles to adulthood (which typically takes two months in *F. auricularia*), leads to the production of lighter adult females, and shapes the basal immunity

of these females: it increases their overall phenoloxidase activity and reduces the number of haemocytes in females facing a changing social environment (Körner et al. 2018). Because these traits are likely to affect negatively and/or positively the fitness of the resulting adults (Koch and Meunier 2014), temperature-dependent oviposition site selection and egg transport during development could be adaptive strategies in *F. auricularia* mothers. Finally, several laboratory breeding trials indicate that eggs of some populations need to be exposed to near-zero temperatures to trigger embryo development and that subsequently the temperature needs to be increased to continue this development, while others do not (e.g. Wirth et al. 1998; Meunier et al. 2012; Ratz et al. 2016; Tourneur and Meunier 2020).

104

105

106

107

108

109

110

111

112

113

114

115

116

117

118

119

120

121

122

123

124

125

126

127

In this study, we investigated whether European earwig females select an oviposition site based on environmental temperature, and then move their eggs depending on egg age and experimental changes in environmental temperature. Because previous studies point out that the European earwig may show population-specific life-history traits and behaviours (Ratz et al. 2016; Tourneur 2017; Tourneur 2018; Tourneur and Meunier 2020), we also tested whether temperature-dependent oviposition site selection and egg transport vary between two (randomly selected) populations naturally and experimentally sharing comparable climatic conditions. We set up 60 females from two Canadian populations in two experimental devices (Fig 1) allowing different thermal gradients and then recorded 1) the range of temperatures explored by each female during the 15 days preceding oviposition, 2) the temperature at which females laid their eggs, 3) whether and how mothers transported their clutch along three thermal gradients throughout egg development and finally, 4) how the temperature of these gradients affected juvenile production. Overall, our results reveal that environmental temperature shapes female exploration before oviposition, oviposition site selection, egg transport during development and the production of juveniles. They also show

that both oviposition site selection and the dynamic of egg transport during development varies between the tested populations.

MATERIAL AND METHODS

128

129

130

131

132

133

134

135

136

137

138

139

140

141

142

143

144

145

146

147

148

Earwig sampling and experimental process

The experiment involved a total of 60 F. auricularia females field sampled in Harvey station (67°00'52.2"W, 45°38'23.6"N; New Brunswick, Canada; HNB) and St John's (47°34'42.6"N, 52°44'37.0"W; Newfoundland and Labrador, Canada; SJNL) in September 2020 and then maintained in plastic containers until October 2020. These two populations were selected as independent random units on the basis that they were 2500 km apart by land (1000 km by sea) and had comparable climatic conditions (Fig 2). Subsequent genetic analyses revealed that HNB individuals belonged to the F. auricularia genetic clade 'A' and SJNL females to the F. auricularia genetic clade 'B' (see details in the supplementary material and discussion; Wirth et al. 1998, González-Miguéns et al. 2020). The field sampled females were maintained in groups with males from the same population (sampled at the same time as the females) to allow the completion of the gregarious phase of the life-cycle, which lasts several months during which females mate with multiple partners (Sandrin et al. 2015) and express simple social behaviours (Costa 2006; Weiß et al. 2014). The plastic containers were lined with wet sand, contained two small shelters, and were maintained at room temperature under natural day: light. In October 2020, we isolated each female as this is the period when they usually leave their group to search for a future nesting site (Lamb 1976). To this end, we transferred 36 of 60 females (18 from HNB and 18 from SJNL) to the middle of 36 aluminium rails (Fig 1C; 1.8 x 1. 8 x 72 cm = height x width x length) covered with a layer of wet sand and closed with a plastic cover for subsequent measurement of the temperature range explored before and at oviposition. We isolated the remaining 24 females (12 from HNB and 12 from SJNL) in Petri dishes (diameter 10 cm) covered with moist sand and kept in complete darkness until their use in the measurement of egg transport after oviposition.

149

150

151

152

153

154

155

156

157

158

159

160

161

162

163

164

165

166

167

168

169

170

171

To determine the temperature range explored by each female before egg production and the temperature chosen to deposit eggs, we transferred the 36 aluminium rails containing one female each on thermoelectric plates (AHP-1200CPV- Thermoelectric Cooling America Corporation. 4049W Schubert Avenue. Chicago IL. USA) with temperatures linearly ranging from 0°C to 20°C (Fig 1A and S1). We then measured the distance between each female and the coldest edge of its rail every day from the time they were placed in the rails until they produced eggs (including the day of oviposition). Because the date of oviposition greatly varies within populations (up to several months between the first and last oviposition; e.g. Tourneur and Meunier 2020), we standardised our measurement to the temperature range explored by each female 15 days before its own oviposition. To facilitate distance measurement, we divided each rail into 12 zones of 6 cm length and defined the distance between a female and the coldest edge as the centre of the zone she was in. In the very few cases where females were observed between two zones, we assigned females' location to the colder of the two zones. From field sampling to oviposition, we fed the 36 females twice a week with fresh carrots placed on a soaked cotton pad, plus an artificial diet composed of 1/3 dry power of egg yolk, 1/3 bee collected pollen (Community Apiaries. 576 Plymouth road, Richmond Corner, New-Brunswick. Canada) and 1/3 cricket powder (Entomo Farms. 31 industrial drive Norwood, Ontario. Canada). We then did not feed females from the day of oviposition to egg hatching, as earwig mothers typically stop foraging during this period (Kölliker 2007).

We then tested whether mothers moved their eggs depending on experimental changes in environmental temperature and/or egg age during the 15 weeks following oviposition. Three days after each female has laid its eggs, we transferred the mother and all its eggs to a new (shorter) aluminium rail (1.8 x 1.8 x 66 cm), which was deposited into a climate cabinet (Fig 1B) providing three non-linear ranges of temperature: warm (0.9°C to 7.0°C), intermediate (-3.6°C to 2.7°C) or cold (-4.5°C to 1.6°C) (Fig 1B and S1). These three thermal gradients encompass the above-ground natural range of temperatures of the two populations during the time females were maintained in our laboratory, i.e. during the natural period of egg care (Gingras and Tourneur 2001; Fig 2). To experimentally change the temperature at which females and eggs were maintained at oviposition, we deposited each female and its eggs in the middle of the new rail (Fig 1C), i.e. at either 5.2°C (warm), 1.2°C (intermediate) or 0.1°C (cold). We then measured the distance (in cm) between the centre of the pile of eggs and the coldest edge of the rail once a week during the 15 following weeks. This measurement of egg transport involved the 36 females used in the measurements of temperature range explored before egg production (see above), and the 24 females (12 from HNB and 12 from SJNL) previously maintained in Petri dishes until oviposition (60 females total). We had not been able to use these 24 females in the electrothermal plates due to the lack of space in the units. Overall, we thus tested 10 HNB and 10 SJNL females in the warm, 10 HNB and 10 SJNL females in the intermediate and 10 HNB and 10 SJNL females in the cold range. In the climate cabinet, the rails were lined with a layer of wet sand and closed with a plastic cover to ensure complete darkness. They were slightly shorter than those used in the thermoelectric plates for reasons of fit.

172

173

174

175

176

177

178

179

180

181

182

183

184

185

186

187

188

189

190

191

192

193

194

195

We finally tested whether the temperatures at which eggs were maintained during the 15 weeks following oviposition affect egg development and hatching rate. Fifteen weeks after

oviposition, we transferred the 60 (short) rails containing the mothers and their eggs (i.e. 5 rails per thermal range and population) to thermoelectric plates with temperatures linearly ranging from 0°C to 19°C (and not 20°C due to the shorter rails). This transfer allowed females to have access to a wider thermal range, as expected in Spring – the moment at which eggs typically hatch in *F. auricularia*. We then checked each female daily to record the date of the first egg hatching, the location of the clutch at hatching (based on the distance between the centre of the clutch and the coldest edge of the rail) and the number of newly hatched juveniles. All distance recordings were made very gently so that the females were not disturbed during the observation.

We recorded the thermal gradients present in the different types of aluminium rails to the nearest 0.1°C using 4 channel K type Thermometers (SD. Amazon. CA) connected to four probes located in the sand either at 2.0, 25.5, 49.0 and 72.0 cm (long aluminium rails) or 1.5, 22.5, 43.5 and 64.5 cm (short aluminium rails) of the coldest edge of the rails. The recordings occurred every hour during the entire experiment on either four aluminium rails evenly distributed over the thermoelectric plates or six aluminium rails evenly distributed among the trails and thermal constraints in the climate cabinet. There were no edge effects on temperatures. We then used these recordings to compute linear (thermoelectric plates) and non-linear (climate cabinet) equations linking distance to temperature (Fig S1), which we then used to obtain the temperature of the location of the females and their eggs.

Statistical analyses

We used a series of eight non-parametric Exact Mann-Whitney Rank Sum tests correcting for tied observations to test the effect of population on the amplitude of temperatures at which

females were observed before oviposition, the warmest and coldest temperatures reached by females before oviposition, the location of females at oviposition, the date of oviposition, the number of eggs produced, the number of weeks until egg hatching and the temperature of the area of egg hatching. Changes in the location of the clutch after oviposition were then analysed using parametric Linear Mixed-effects models (LME) in which the week (1 to 15), population (SJNL and HNB), range of temperature (warm, intermediate and cold) and the interaction between these three factors were entered as fixed explanatory factors, while the ID of each female was used as a random factor to correct for multiple measurements. To interpret the significant interaction between the three fixed explanatory factors, we divided the data set according to temperature range (i.e. in three subsets), in which we ran another series of LMEs in which we used week, population and the interaction as fixed explanatory factors, and the female ID as a random factor. When the interaction between weeks and population were significant, we conducted post hoc pairwise comparisons between the temperature of the location where the eggs were initially transferred (i.e. 5.2, 1.18 and 0.11°C) and the temperature of the location where the eggs were observed each week using a series of one sample Exact Mann-Whitney Rank Sum tests. To correct for multiple testing, the Pvalues of this series of pairwise comparisons were adjusted using the False Discovery Rate (FDR) method (Benjamini and Hochberg 1995). Finally, the likelihood to produce at least one juvenile and the hatching rate were tested using two Generalized linear models with binomial error distribution and corrected for overdispersion. In these models, the population, the range of temperatures and their interaction were entered as explanatory factors, while we used either the presence of at least one hatched juvenile as a binary response variable (1 or 0) or the hatching rate (the number of eggs that hatched divided by the total number of eggs produced) as a continuous response variable. We checked that the assumptions of the LMEs

218

219

220

221

222

223

224

225

226

227

228

229

230

231

232

233

234

235

236

237

238

239

240

were met using the DHARMa package (Hartig 2020). The analyses were conducted with the software R v4.1.1 (R Core Team, 2017) loaded with the packages *car* (Fox and Weisberg 2019), *exactRankTests* (Hothorn and Hornik 2021), *emmeans* (Lenth 2021) and *DHARMa* (Hartig 2020). The R-script and data are available in an open data repository (see below).

RESULTS

Earwig females explored non-random ranges of temperature during the 15 days preceding oviposition (Fig 3). The maximum temperature range was greater for the more artic SJNL than the HNB females (median = 12.2 and 7.8°C, respectively; Fig 3A; W = 53, P < 0.001). The warmest temperature at which females were observed was higher in SJNL than HNB females (median = 19.6 and 12.7°C, respectively; Fig 3B; W = 2, P < 0.001), whereas the coldest location was the same for SJNL and HNB females (median = 5.7 and 4.0°C, respectively; Fig 3C; W = 135.5, P = 0.404).

Earwig females chose their oviposition site according to the environmental temperature (Fig 3). The temperature of the oviposition site was higher in SJNL compared to HNB females (median = 16.1 and 9.2°C, respectively; Fig 3D; W = 17.5, P < 0.001). Moreover, HNB females produced their eggs earlier in the season (median = 12 and 60 days after first egg production in all females tested, respectively; Fig 3E; W = 38, P < 0.001) and laid overall more eggs (median = 68 and 46, respectively; Fig 3F; W = 261, P < 0.001) than SJNL females.

During the 15 weeks following oviposition, earwig mothers moved their eggs depending on experimental changes in environmental temperature, egg age and population (Fig 4; Triple interaction between weeks, population and range of temperature: Likelihood ratio χ^2_5 = 33.13, P < 0.001). Egg location depended on an interaction between week and

population in the warmest range of temperatures (LR χ^2 = 12.43, P < 0.001), which reveals that SJNL females moved their eggs towards warmer locations about 7 weeks after oviposition, whereas HNB females did not specifically target warmer locations (Fig 4). Egg location also depended on an interaction between week and population in both the intermediate and the coldest range of temperatures (LR χ^2 = 16.53, P < 0.001 and χ^2 = 6.27, P = 0.012, respectively), which shows that both SJNL and HNB females moved their eggs towards warmer locations but that this move started six weeks earlier in SJNL compared to HNB populations (Fig 4). Interestingly, the mothers did not only move their eggs on the sand but built new nests each time they moved their eggs.

Finally, the temperatures at which eggs were maintained during the 15 weeks following oviposition affected both egg development and hatching rate. The likelihood to produce juveniles (i.e. that at least one egg hatched) and the egg hatching rate were overall higher for HNB compared to SJNL females (Fig 5A; 53% versus 20%; LR χ^2 = 8.52, P = 0.004 and Fig 5C; 30% versus 12%, LR χ^2 = 6.20, P = 0.013, respectively), overall higher in females previously maintained under the warmest range of temperatures (Fig 5B; 60% versus 25% and 25%; LR χ^2 = 8.09, P = 0.018 and Fig 5D; 36% versus 12% and 15%, LR χ^2 =7.99, P = 0.018, respectively), and not affected by the interaction between these two factors (LR χ^2 = 3.49, P = 0.175 and LR χ^2 =0.61, P = 0.737, respectively). When they hatched, the temperature of the place at which the first juveniles were observed was the same for both populations (Fig 5C; W = 60, P = 0.396), while the eggs took overall more time to develop in HNB compared to SJNL females (Fig 5D; W = 80.5, P = 0.012).

DISCUSSION

While temperature often drives oviposition site selection to ensure that the lack of egg mobility does not result in exposure to sub-optimal or extreme temperatures (Pike et al. 2012; Li et al. 2018; Ostap-Chec et al. 2021), the role of temperature on oviposition site selection is less clear when mothers can transport the eggs after oviposition. Here, we show in the European earwig that this capability does not prevent females from selecting oviposition sites according to temperature and that egg transport can indeed help mothers to adjust egg temperature after oviposition. Although this set of behavioural thermoregulations is present in the two tested populations, we found that their modality of expression varied between the two tested populations: St John's (Newfoundland and Labrador, Canada) females explore a greater range of temperatures before oviposition, lay their eggs in warmer areas, move their eggs quicker toward warm locations when suddenly exposed to cold, but were overall less likely to produce juveniles under our experimental conditions than mothers from Harvey station (New Brunswick, Canada).

Earwig females of both populations chose oviposition sites with temperatures above 10°C, which is in stark contrast to the sub-zero temperatures measured above ground in these two locations during the natural oviposition period (Fig 2). This finding highlights the fact that some ectotherms, such as earwigs, cannot only develop physiological mechanisms to withstand their own freezing during wintering (Toxopeus and Sinclair 2018), but may also prefer to find places exhibiting a large thermal difference from the ground temperature to establish nests and deposit their eggs (Leather et al. 1993). Multiple strategies have been reported in insects to achieve this goal, among which digging nests or burrows to obtain efficient isolation from above-ground temperatures (Davis et al. 2015; Huang et al. 2020), hiding under rocks and nesting into trunks to use the thermal inertia of the substrate as a shelter (Brower et al. 2009; Trájer et al. 2014), and nesting close to human constructions (e.g.

underground pipeline, houses, building walls, etc) to benefit from their constant source of heat during winter (Labrie et al. 2008; Trájer et al. 2014). These three strategies are also likely to be adopted by the European earwig, as earwig adults are frequently found in human habitations, underground burrows and under rock and trunks during winter (Goodacre 1997; Gingras and Tourneur 2001; Kölliker and Vancassel 2007; Binns et al. 2021). Moreover, another study suggests that the nest proximity to human constructions could be an effective overwintering strategy for Canadian populations of earwigs (Goodacre 1997).

308

309

310

311

312

313

314

315

316

317

318

319

320

321

322

323

324

325

326

327

328

329

330

When experimentally exposed to temperatures below 5.5°C after oviposition, earwig mothers of both populations transported their eggs to warmer locations. Interestingly, these eggs were less likely to hatch when mothers were experimentally prevented from reaching warmer locations, i.e. when mother and eggs were maintained in the cold and intermediate temperature ranges. These results overall support the hypothesis that egg transport is an adaptive post-oviposition behaviour by which earwig mothers protect eggs against extreme cold and/or adjust the thermal needs of their embryos. This discovery sheds light on a new strategy in female insects that overwinter with their eggs for coping with temperature changes (Lee and Dellinger 1991; Sinclair et al. 2003), and emphasizes that the potential costs associated with building a nest and finding a burrow in another location during winter do not prevent such egg transport (Danks 2002). It now calls for future studies on the physiological costs of egg transport for females at a time when they typically stop their foraging activity (Kölliker 2007)(but see Van Meyel and Meunier 2020), and on the impact of temperature variation during egg development (see Figure 4) on hatching success and offspring quality. More generally, the egg transport capability of earwig females combined with their oviposition site selection based on temperature could explain, at least in part, how such an

insect with long-overwintering eggs has been able to invade extremely cold climates (Guillet, Josselin, et al. 2000; Quarrell et al. 2018; Hill et al. 2019; Tourneur and Meunier 2020).

331

332

333

334

335

336

337

338

339

340

341

342

343

344

345

346

347

348

349

350

351

352

353

Interestingly, St John's females transported their eggs much earlier than Harvey station females. This suggests that the cold tolerance of eggs in the first few weeks after egg laying is less effective at St John's than at Harvey station, either due to population-specific egg quality, as reported in numerous oviparous species (Jing and Kang 2003; Stålhandske et al. 2015), or population-specific egg development time, as egg sensitivity to cold often increases when they are closer to hatching (e.g. Gray, 2009). In line with the last scenario, egg development time greatly varies between natural populations of the European earwig (Tourneur and Gingras 1992; Meunier et al. 2012; Ratz et al. 2016; Tourneur and Meunier 2020), and our data show that eggs produced by St John's females indeed take less time to hatch compared to eggs produced by Harvey station females when reared in similar conditions. At a more general level, it is typically expected that a population-specific cold tolerance of eggs should lead to population-specific timing of oviposition, the less cold-tolerant eggs being laid later in winter than the more cold-tolerant eggs (Tourneur and Meunier 2020). This is again in line with our results: St John's females laid eggs about one month after Harvey station females. Overall, our results thus demonstrate that winter temperatures are an important factor in the pre- and post-oviposition strategies of earwig females.

Somewhat surprisingly, our study finally reveals that the modality of expression of the reported strategies to protect eggs against severe winter cold varies between the two studied populations. Although our experimental design does not allow us to conclude robustly on the reasons for this variation, we propose three potential explanations. First, this could be due to local adaptation to environmental conditions. In line with this explanation, previous studies

reported that multiple traits can vary between populations of the European earwig, such as the number of clutches produced by females, clutch size, juvenile quality, the timing of egg production, duration of egg development and female body mass (Ratz et al. 2016; Tourneur 2017; Tourneur 2018; Tourneur and Meunier 2020). However, these studies often compared populations with contrasting climatic conditions, which was not the case between St John's and Harvey stations (Fig 2). Second, the reported variation could be due to population-specific differences in the phenology of females at field sampling. However, this is unlikely to explain our results, as the females were sampled late in the breeding season and our setup control for this potential variation by standardising the measurements around the natural day of oviposition for each female. Finally, the behavioural variation reported between the two tested populations could be due to the presence of different genetic clades. In line with this hypothesis, our genetic analyses reveal that females of Harvey station belong to the genetic clade 'A' and females of St John's to the genetic clade 'B' (this was surprising, as this is the first time that the clade 'B' is found in Canada outside British Columbia). The European earwig is a complex of cryptic species, for which genetic divergence and reproductive isolation are well established (Wirth et al. 1998; Guillet, Josselin, et al. 2000; González-Miguéns et al. 2020), but the specificity of their life-history traits remains largely unexplored. To date, the only known species-specific trait refers to their reproduction, with females 'A' producing one clutch and females 'B' producing two clutches (Wirth et al. 1998; Tourneur 2018). However, other studies demonstrate that the number of clutches produced by a female can vary within F. auricularia species (Tourneur and Gingras 1992; Ratz et al. 2016) depending on numerous parameters acting during and after the early life of an earwig female (Meunier et al. 2012; Meunier and Kölliker 2012; Wong and Kölliker 2014; Tourneur 2018). If this third hypothesis is true, our results may thus have shed light on the first behavioural difference between 'A' and 'B'

354

355

356

357

358

359

360

361

362

363

364

365

366

367

368

369

370

371

372

373

374

375

376

females. Nevertheless, better understanding what drives population-specific dynamics of maternal strategies to protect eggs against cold needs additional studies involving, for instance, several populations of 'A' and 'B' females and/or population transplants.

Whereas ectotherms typically have very limited to no physiological capacities to limit the costs of exposure to extreme temperatures via internal regulation (Stevenson 1985), some have evolved forms of behavioural thermoregulation to avoid locations with extreme temperatures (Lee Jr. 1991; Terrien 2011). Our study demonstrates that ectotherm females of the European earwig adopt a broad set of behavioural thermoregulations when tending their eggs overwinter. In particular, they select oviposition sites exhibiting specific temperatures and transport their eggs to warmer locations when experimentally exposed to cold. While this set of behavioural thermoregulations is present in the two studied populations, its modality of expression varied between Harvey station and St John's - either as a result of local adaptation or as species-specific traits among the complex of species composing the European earwig (Wirth et al. 1998; Guillet, Josselin, et al. 2000; González-Miguéns et al. 2020). Overall, our findings emphasize that earwig females have evolved behavioural strategies to mitigate the risks inherent to tending eggs during several months and extreme winter cold. More generally, they highlight the diversity of behaviours that insects can adopt to cope with extreme temperatures, and could favour their tolerance to the effects of moderate climate change.

DATA ACCESSIBILITY

378

379

380

381

382

383

384

385

386

387

388

389

390

391

392

393

394

395

396

397

398

The complete data set and R script are archived and freely available in the open data repository Zenodo (https://doi.org/10.5281/zenodo.6338078).

ACKNOWLEDGMENTS

- 400 We warmly thank Wolf U. Blanckenhorn, Nicolas Sauvion, and Anna Cohuet (*Peer Community*
- 401 *in Zoology* referees and recommender, respectively) for their very detailed and constructive
- 402 comments on a previous version of this manuscript.

403

CONFLICT OF INTEREST

- The authors of this preprint declare that they have no financial conflict of interest with the
- 405 content of this article. J Meunier is one of the PCI Zool recommenders.

REFERENCES

- 406 Altschul SF, Gish W, Miller W, Myers EW, Lipman DJ. 1990. Basic local alignment search tool.
- 407 J Mol Biol. 215(3):403–410. doi:10.1016/S0022-2836(05)80360-2.
- Benjamini Y, Hochberg Y. 1995. Controlling the false discovery rate: a practical and powerful
- 409 approach to multiple testing. J R Stat Soc Ser B. 57(1):289–300. doi:10.2307/2346101.
- Binns M, Hoffmann AA, Helden M, Heddle T, Hill MP, Macfadyen S, Nash MA, Umina PA.
- 411 2021. Lifecycle of the invasive omnivore, Forficula auricularia, in Australian grain growing
- 412 environments. Pest Manag Sci. 77(4):1818–1828. doi:10.1002/ps.6206.
- 413 https://onlinelibrary.wiley.com/doi/10.1002/ps.6206.
- Boos S, Meunier J, Pichon S, Kölliker M. 2014. Maternal care provides antifungal protection
- to eggs in the European earwig. Behav Ecol. 25(4):754–761. doi:10.1093/beheco/aru046.
- 416 http://www.beheco.oxfordjournals.org/cgi/doi/10.1093/beheco/aru046.
- 417 Brodin T, Johansson F, Bergsten J. 2006. Predator related oviposition site selection of aquatic
- beetles (*Hydroporus* spp.) and effects on offspring life-history. Freshw Biol. 51(7):1277–1285.
- 419 doi:10.1111/j.1365-2427.2006.01563.x.
- 420 Brower LP, Williams EH, Slayback DA, Fink LS, Ramirez IM, Zubieta RR, Limon Garcia MI, Gier
- 421 P, Lear JA, Van hook T. 2009. Oyamel fir forest trunks provide thermal advantages for
- overwintering monarch butterflies in Mexico. Insect Conserv Divers. 2(3):163–175.
- 423 doi:10.1111/j.1752-4598.2009.00052.x. https://onlinelibrary.wiley.com/doi/10.1111/j.1752-
- 424 4598.2009.00052.x.
- 425 Carrasco D, Kaitala A. 2009. Egg-laying tactic in *Phyllomorpha laciniata* in the presence of

- 426 parasitoids. Entomol Exp Appl. 131(3):300–307. doi:10.1111/j.1570-7458.2009.00857.x.
- 427 Cordero GA, Telemeco RS, Gangloff EJ. 2018. Reptile embryos are not capable of behavioral
- 428 thermoregulation in the egg. Evol Dev. 20(1):40–47. doi:10.1111/ede.12244.
- 429 Costa JT. 2006. Dermaptera. Earwig mothers. In: The other insect societies. Cambridge,
- 430 Massachusetts & London, England: The Belknap Press of Harvard University Press. p. 49–80.
- 431 Courtney SP. 1981. Coevolution of pierid butterflies and their cruciferous foodplants III.
- 432 Anthocharis cardamines (L.) survival, development and oviposition on different hostplants.
- 433 Oecologia. 51(1):91–96. doi:10.1007/BF00344658.
- Danks H V. 2002. Modification of adverse conditions by insects. Oikos. 99(1):10–24.
- 435 doi:10.1034/j.1600-0706.2002.990102.x. [accessed 2019 Sep 3].
- 436 https://onlinelibrary.wiley.com/doi/pdf/10.1034/j.1600-0706.2002.990102.x.
- Davis JM, Coogan LE, Papaj DR. 2015. Big maggots dig deeper: size-dependent larval
- dispersal in flies. Oecologia. 179(1):55–62. doi:10.1007/s00442-015-3314-6.
- 439 http://dx.doi.org/10.1007/s00442-015-3314-6.
- Diehl JM, Meunier J. 2018. Surrounding pathogens shape maternal egg care but not egg
- production in the European earwig. Behav Ecol. 29(1):128–136. doi:10.1093/beheco/arx140.
- http://academic.oup.com/beheco/article/doi/10.1093/beheco/arx140/4560300.
- Dillon ME, Wang G, Garrity PA, Huey RB. 2009. Thermal preference in Drosophila. J Therm
- 444 Biol. 34(3):109–119. doi:10.1016/j.jtherbio.2008.11.007.
- Fey SB, Siepielski AM, Nusslé S, Cervantes-Yoshida K, Hwan JL, Huber ER, Fey MJ, Catenazzi
- A, Carlson SM. 2015. Recent shifts in the occurrence, cause, and magnitude of animal mass
- mortality events. Proc Natl Acad Sci U S A. 112(4):1083–1088.
- 448 doi:10.1073/pnas.1414894112.
- 449 Filazzola A, Matter SF, MacIvor JS. 2021. The direct and indirect effects of extreme climate
- events on insects. Sci Total Environ. 769:145161. doi:10.1016/j.scitotenv.2021.145161.
- 451 https://doi.org/10.1016/j.scitotenv.2021.145161.
- 452 Fox J, Weisberg S. 2019. An R Companion to Applied Regression. Sage, Thousand Oaks CA,
- 3rd edition. URL http://z.umn.edu/carbook. http://z.umn.edu/carbook.
- 454 Gingras J, Tourneur J-C. 2001. Timing of adult mortality, oviposition, and hatching during the
- 455 underground phase of *Forficula auricularia* (Dermaptera: Forficulidae). Can Entomol.
- 456 133:269-278.
- 457 González-Miguéns R, Muñoz-Nozal E, Jiménez-Ruiz Y, Mas-Peinado P, Ghanavi HR, García-
- 458 París M. 2020. Speciation patterns in the Forficula auricularia species complex: cryptic and
- not so cryptic taxa across the western Palaearctic region. Zool J Linn Soc. 190(3):788–823.
- doi:10.1093/zoolinnean/zlaa070. https://academic.oup.com/zoolinnean/advance-
- 461 article/doi/10.1093/zoolinnean/zlaa070/5894910.
- 462 Goodacre S. 1997. The overwintering biology of the European earwig Forficula auricularia
- Linneaus (Insecta: Dermaptera: Forficulinae). [Ottawa]: Carleton University.
- 464 Gould J, Clulow J, Rippon P, Doody JS, Clulow S. 2021. Complex trade-offs in oviposition site
- selection in a cannibalistic frog. Anim Behav. 175:75–86.
- 466 doi:10.1016/j.anbehav.2021.02.021. https://doi.org/10.1016/j.anbehav.2021.02.021.

- 467 Gray DR. 2009. Age-dependent postdiapause development in the gypsy moth (Lepidoptera:
- 468 Lymantriidae) life stage model. Environ Entomol. 38(1):18–25. doi:10.1603/022.038.0104.
- 469 Guillet S, Guiller A, Deunff J, Vancassel M. 2000. Analysis of a contact zone in the Forficula
- 470 *auricularia* L. (Dermaptera: Forficulidae) species complex in the Pyrenean Mountains.
- 471 Heredity (Edinb). 85(5):444–449. doi:10.1046/j.1365-2540.2000.00775.x.
- 472 http://www.nature.com/doifinder/10.1046/j.1365-2540.2000.00775.x.
- 473 Guillet S, Josselin N, Vancassel M. 2000. Multiple introductions of the Forficula auricularia
- 474 species complex (Dermaptera: Forficulidae) in eastern North America. Can Entomol.
- 475 132(1):49–57. doi:10.4039/Ent13249-1.
- 476 Hajibabaei M, Janzen DH, Burns JM, Hallwachs W, Hebert PDN. 2006. DNA barcodes
- distinguish species of tropical Lepidoptera. Proc Natl Acad Sci U S A. 103(4):968–971.
- 478 doi:10.1073/pnas.0510466103.
- Hance T, Van Baaren J, Vernon P, Boivin G. 2007. Impact of extreme temperatures on
- parasitoids in a climate change perspective. Annu Rev Entomol. 52:107–126.
- 481 doi:10.1146/annurev.ento.52.110405.091333.
- Hartig F. 2020. DHARMa: Residual diagnostic for hierarchical (Multi-level / mixed) regression
- 483 models. http://florianhartig.github.io/DHARMa/.
- 484 Hill MP, Binns M, Umina PA, Hoffmann AA, Macfadyen S. 2019. Climate, human influence
- and the distribution limits of the invasive European earwig, Forficula auricularia, in Australia.
- 486 Pest Manag Sci. 75(1):134–143. doi:10.1002/ps.5192.
- 487 http://doi.wiley.com/10.1002/ps.5192.
- 488 Hirayama H, Kasuya E. 2013. Effect of adult females' predation risk on oviposition site
- 489 selection in a water strider. Entomol Exp Appl. 149(3):250–255. doi:10.1111/eea.12124.
- 490 Hothorn T, Hornik K. 2021. Exact distributions for rank and permutation tests. R package
- 491 version v0.8-34.
- 492 Huang J, Li G, Lei H, Fan C, Tian C, Chen Q, Huang B, Li H, Lu Z, Feng H. 2020. Low-
- 493 temperature derived temporal change in the vertical distribution of Sesamia inferens larvae
- in winter, with links to its latitudinal distribution. PLoS One. 15(7 July):1–15.
- 495 doi:10.1371/journal.pone.0236174. http://dx.doi.org/10.1371/journal.pone.0236174.
- 496 Jing XH, Kang L. 2003. Geographical variation in egg cold hardiness: A study on the
- 497 adaptation strategies of the migratory locust *Locusta migratoria* L. Ecol Entomol. 28(2-):151–
- 498 158. doi:10.1046/j.1365-2311.2003.00497.x.
- Koch LK, Meunier J. 2014. Mother and offspring fitness in an insect with maternal care:
- 500 phenotypic trade-offs between egg number, egg mass and egg care. BMC Evol Biol.
- 501 14(1):125. doi:10.1186/1471-2148-14-125.
- 502 http://www.ncbi.nlm.nih.gov/pubmed/24913927.
- 503 Kölliker M. 2007. Benefits and costs of earwig (Forficula auricularia) family life. Behav Ecol
- 504 Sociobiol. 61(9):1489–1497. doi:10.1007/s00265-007-0381-7.
- 505 http://link.springer.com/10.1007/s00265-007-0381-7.
- Kölliker M, Vancassel M. 2007. Maternal attendance and the maintenance of family groups
- in common earwigs (Forficula auricularia): a field experiment. Ecol Entomol. 32(1):24–27.
- 508 doi:10.1111/j.1365-2311.2006.00831.x.

- 509 Körner M, Foitzik S, Meunier J. 2018. Extended winters entail long-term costs for insect
- offspring reared in an overwinter burrow. J Therm Biol. 74:116–122.
- 511 doi:10.1016/j.jtherbio.2018.03.021.
- 512 http://linkinghub.elsevier.com/retrieve/pii/S0306456517304321.
- Labrie G, Coderre D, Lucas É. 2008. Overwintering strategy of multicolored Asian lady beetle
- (Coleoptera: Coccinellidae): Cold-free space as a factor of invasive success. Ann Entomol Soc
- 515 Am. 101(5):860–866. doi:10.1603/0013-8746(2008)101[860:OSOMAL]2.0.CO;2.
- 516 Lamb RJ. 1976. Parental behavior in the dermaptera with special reference to Forficula
- 517 *auricularia* (Dermaptera: Forficulidae). Can Entomol. 108(6):609–619.
- 518 doi:10.4039/ent108609-6.
- Lamb RJ, Wellington WG. 1975. Life history and population characteristics of the european
- 520 earwig, Forficula auricularia (Dermaptera: forficulidae), at Vancouver, British columbia. Can J
- 521 Entomol. 107:819-824.
- Lambret P, Rutter I, Grillas P, Stoks R. 2018. Oviposition plant choice maximizes offspring
- fitness in an aquatic predatory insect. Hydrobiologia. 823(1):1–12. doi:10.1007/s10750-018-
- 524 3663-3. https://doi.org/10.1007/s10750-018-3663-3.
- Leather SR, Walters KFA, Bale JS. 1993. The ecology of insect overwintering. Cambridge
- 526 University Press.
- 527 https://www.cambridge.org/core/product/identifier/9780511525834/type/book.
- Lee Jr. R E. 1991. Principles of insect low temperature tolerance. In: Lee Jr. Richard E.,
- 529 Denlinger DL, editors. Insects at Low Temperature. Boston, MA: Springer US. p. 17–43.
- Lee RE, Dellinger DL. 1991. Insects at low temperatures. New York, USA: Chapman and Hall.
- Lenth R V. 2021. emmeans: Estimated Marginal Means, aka Least-Squares Means. R package
- version 1.5.5-1. https://cran.r-project.org/package=emmeans.
- Li S, Hao X, Wang Y, Sun B, Bi J, Zhang Y, Janzen FJ, Du W. 2018. Female lizards choose warm,
- moist nests that improve embryonic survivorship and offspring fitness. Wilson R, editor.
- 535 Funct Ecol. 32(2):416–423. doi:10.1111/1365-2435.12995.
- 536 https://onlinelibrary.wiley.com/doi/10.1111/1365-2435.12995.
- 537 Liu Z, Vancassel M, Quris R. 1997. Female feeding aid in common earwig Forficula auricularia
- 538 L. Entomol Sin. 4(1):67–73. doi:10.1111/j.1744-7917.1997.tb00074.x.
- Machado G, Trumbo ST. 2018. Parental care. In: Cordoba-aguilar A, Gonzalez-Tokman D,
- 540 Gonzalez-santoyo I, editors. Insect behavior: from mechanisms to ecological and
- evolutionary consequences. Oxford: Oxford University Press. p. 203–218.
- Meunier J, Dufour J, Van Meyel S, Rault M, Lécureuil C. 2020. Sublethal exposure to
- 543 deltamethrin impairs maternal egg care in the European earwig Forficula auricularia.
- 544 Chemosphere. 258:127383. doi:10.1016/j.chemosphere.2020.127383.
- https://linkinghub.elsevier.com/retrieve/pii/S0045653520315769.
- Meunier J, Kölliker M. 2012. Parental antagonism and parent-offspring co-adaptation
- interact to shape family life. Proc R Soc London B Biol Sci. 279(1744):3981–8.
- 548 doi:10.1098/rspb.2012.1416.
- 549 http://rspb.royalsocietypublishing.org/cgi/doi/10.1098/rspb.2012.1416.
- 550 Meunier J, Körner M, Kramer J. 2022. Parental care. In: Omkar, Mishra G, editors.

- 551 Reproductive Strategies in Insects. Boca Raton: CRC Press. p. 337–348.
- https://www.taylorfrancis.com/books/9781003043195.
- Meunier J, Wong JWY, Gómez Y, Kuttler S, Röllin L, Stucki D, Kölliker M. 2012. One clutch or
- two clutches? Fitness correlates of coexisting alternative female life-histories in the
- 555 European earwig. Evol Ecol. 26:669–682. doi:10.1007/s10682-011-9510-x.
- 556 http://www.springerlink.com/index/10.1007/s10682-011-9510-x.
- Van Meyel S, Devers S, Meunier J. 2019. Love them all: mothers provide care to foreign eggs
- in the European earwig Forficula auricularia. Behav Ecol. 30(3):756–762.
- doi:10.1093/beheco/arz012. https://academic.oup.com/beheco/article/30/3/756/5311762.
- Van Meyel S, Meunier J. 2020. Filial egg cannibalism in the European earwig: its
- determinants and implications in the evolution of maternal egg care. Anim Behav. 164:155–
- 562 162. doi:10.1016/j.anbehav.2020.04.001.
- https://linkinghub.elsevier.com/retrieve/pii/S0003347220300920.
- Mortola JP, Gaonac'h-Lovejoy V. 2016. The cooling time of fertile chicken eggs at different
- stages of incubation. J Therm Biol. 55:7–13. doi:10.1016/j.jtherbio.2015.10.009.
- 566 http://dx.doi.org/10.1016/j.jtherbio.2015.10.009.
- Nicolai A, Vernon P, Lenz R, Le Lannic J, Briand V, Charrier M. 2013. Well wrapped eggs:
- 568 Effects of egg shell structure on heat resistance and hatchling mass in the invasive land snail
- 569 Cornu aspersum. J Exp Zool Part A Ecol Genet Physiol. 319(2):63–73. doi:10.1002/jez.1767.
- 570 Ostap-Chec M, Kierat J, Kuszewska K, Woyciechowski M. 2021. Red mason bee (Osmia
- bicornis) thermal preferences for nest sites and their effects on offspring survival.
- 572 Apidologie. 52(3):707–719. doi:10.1111/j.1365- 2435.2011.01946.x.
- Pike DA, Webb JK, Shine R, Ť DAP, Webb JK, Shine R. 2012. Hot mothers, cool eggs: nest-site
- selection by thermal optima egg-guarding spiders accommodates conflicting. Funct Ecol.
- 575 26(2):469–475. doi:65-2435.201 1.01946.x Hot.
- 576 Quarrell SR, Arabi J, Suwalski A, Veuille M, Wirth T, Allen GR. 2018. The invasion biology of
- 577 the invasive earwig, Forficula auricularia in Australasian ecosystems. Biol Invasions.
- 578 20(6):1553-1565. doi:10.1007/s10530-017-1646-3.
- 579 http://link.springer.com/10.1007/s10530-017-1646-3.
- Ratz T, Kramer J, Veuille M, Meunier J. 2016. The population determines whether and how
- 581 life-history traits vary between reproductive events in an insect with maternal care.
- 582 Oecologia. 182(2):443–452. doi:10.1007/s00442-016-3685-3.
- 583 http://link.springer.com/10.1007/s00442-016-3685-3.
- 584 Refsnider JM, Janzen FJ. 2010. Putting eggs in one basket: Ecological and evolutionary
- 585 hypotheses for variation in oviposition-site choice. Annu Rev Ecol Evol Syst. 41(1):39–57.
- 586 doi:10.1146/annurev-ecolsys-102209-144712.
- 587 http://www.annualreviews.org/doi/10.1146/annurev-ecolsys-102209-144712.
- 588 Sandrin L, Meunier J, Raveh S, Walser J-C, Kölliker M. 2015. Multiple paternity and mating
- group size in the European earwig, *Forficula auricularia*. Ecol Entomol. 40(2):159–166.
- 590 doi:10.1111/een.12171. http://doi.wiley.com/10.1111/een.12171.
- 591 Sicsú PR, Macedo RH, Sujii ER. 2020. Lady beetle oviposition site choices: Maternal effects on
- offspring performance. Florida Entomol. 103(2):228–235. doi:10.1653/024.103.0212.

- 593 Sinclair BJ, Vernon P, Klok CJ, Chown SL. 2003. Insects at low temperatures: An ecological
- 594 perspective. Trends Ecol Evol. 18(5):257–262. doi:10.1016/S0169-5347(03)00014-4.
- 595 Smith RL. 1997. Evolution of paternal care in the giant water bugs (Heteroptera:
- 596 Belostomatidae). In: Choe JC, Crespi BJ, editors. The evolution of social behavior in insects
- and arachnids. Cambridge: Cambridge University Press. p. 116–149.
- 598 Stålhandske S, Lehmann P, Pruisscher P, Leimar O. 2015. Effect of winter cold duration on
- spring phenology of the orange tip butterfly, Anthocharis cardamines. Ecol Evol. 5(23):5509–
- 600 5520. doi:10.1002/ece3.1773.
- Stevenson RD. 1985. The relative importance of behavioral and physiological adjustments
- controlling body temperature in terrestrial ectotherms. Am Nat. 126(3):362–386.
- Terrien J. 2011. Behavioral thermoregulation in mammals: a review. Front Biosci. 16(1):1428.
- doi:10.2741/3797. https://fbscience.com/Landmark/articles/10.2741/3797.
- Thesing J, Kramer J, Koch LK, Meunier J. 2015. Short-term benefits, but transgenerational
- costs of maternal loss in an insect with facultative maternal care. Proc R Soc London B Biol
- 607 Sci. 282(1817):20151617. doi:10.1098/rspb.2015.1617.
- 608 http://rspb.royalsocietypublishing.org/lookup/doi/10.1098/rspb.2015.1617.
- Thompson JN. 1988. Evolutionary ecology of the relationship between oviposition
- preference and performance of offspring in phytophagous insects. Entomol Exp Appl.
- 611 47(1):3–14. doi:10.1111/j.1570-7458.1988.tb02275.x.
- Tourneur J-C. 2017. Epigeal phase of the biological cycle of *Forficula auricularia* Linnaeus
- 613 (Dermaptera: Forficulidae) in eastern Canada. Can Entomol. 149(5):600–606.
- 614 doi:10.4039/tce.2017.33.
- Tourneur J-C. 2018. Factors affecting the egg-laying pattern of Forficula auricularia
- 616 (Dermaptera: Forficulidae) in three climatologically different zones of North America. Can
- 617 Entomol. 150(4):511–519. doi:10.4039/tce.2018.24.
- Tourneur J-C, Gingras J. 1992. Egg laying in a northeastern North American (Montréal,
- 619 Québec) population of Forficula auricularia L. (Dermaptera: Forficulidae). Can Entomol.
- 620 124:1055–1061.
- 621 Tourneur J-C, Meunier J. 2020. Variations in seasonal (not mean) temperatures drive rapid
- adaptations to novel environments at a continent scale. Ecology. 101(4):e02973.
- 623 doi:10.1002/ecy.2973. https://onlinelibrary.wiley.com/doi/abs/10.1002/ecy.2973.
- 624 Toxopeus J, Sinclair BJ. 2018. Mechanisms underlying insect freeze tolerance. Biol Rev.
- 625 93(4):1891–1914. doi:10.1111/brv.12425.
- 626 Trájer A, Mlinárik L, Juhász P, Bede-Fazekas Á. 2014. The combined impact of urban heat
- 627 island, thermal bridge effect of buildings and future climate change on the potential
- overwintering of *Phlebotomus* species in a central European metropolis. Appl Ecol Environ
- 629 Res. 12(4):887–908. doi:10.15666/aeer/1204 887908.
- 630 Wang SF, Sun SC, Okazaki RK. 2010. Comparative study on thermotolerance of Artemia
- resting eggs from Qinghai-Xizang Plateau, China. Aquaculture. 307(1–2):141–149.
- 632 doi:10.1016/j.aguaculture.2010.07.009.
- 633 http://dx.doi.org/10.1016/j.aquaculture.2010.07.009.
- Weiß C, Kramer J, Holländer K, Meunier J. 2014. Influences of relatedness, food deprivation,

- and sex on adult behaviors in the group-living insect Forficula auricularia. Ethology. 120:923–
- 636 932. doi:10.1111/eth.12261. http://doi.wiley.com/10.1111/eth.12261.
- 637 Wirth T, Guellec R Le, Vancassel M, Veuille M. 1998. Molecular and reproductive
- 638 characterization of sibling species in the european earwig (Forficula auricularia). Evolution.
- 639 52(1):260.

- 640 Wong JWY, Kölliker M. 2014. Effects of food restriction across stages of juvenile and early
- adult development on body weight, survival and adult life history. J Evol Biol. 27(11):2420-
- 642 30. doi:10.1111/jeb.12484.
- Yang C, Huang Q, Wang L, Du W-G, Liang W, Møller AP. 2018. Keeping eggs warm: thermal
- and developmental advantages for parasitic cuckoos of laying unusually thick-shelled eggs.
- 645 Sci Nat. 105(1–2):10. doi:10.1007/s00114-017-1532-y.
- 646 http://link.springer.com/10.1007/s00114-017-1532-y.

Figure 1 – Schema of the thermal setups used in the experiment. (A) Schema of one of the two thermoelectric plates with temperatures linearly ranging from 0°C to 20°C and insulated on every side with thick foam (blue) to ensure complete darkness and thermal isolation. Each plate received 16 rails, each containing one female until they laid eggs and then from the 15th week after oviposition until egg hatching. (B) Schema of the homemade climate cabinet build from a small vertical freezer whose door had been removed and the apparatus covered with plywood enclosure (blue=foam) to ensure complete darkness and thermal isolation, and a vertically sliding front door to allow removal. The cabinet was subdivided into three parts to obtain warm (0.9°C to 7.0°C), cold (-4.5°C to 1.6°C) and intermediate (-3.6°C to 2.7°C) temperature ranges. This cabinet hosted 60 females (20 per temperature range) and their eggs for 15 weeks after oviposition. (C) Picture of a female with its eggs in an experimental rail.

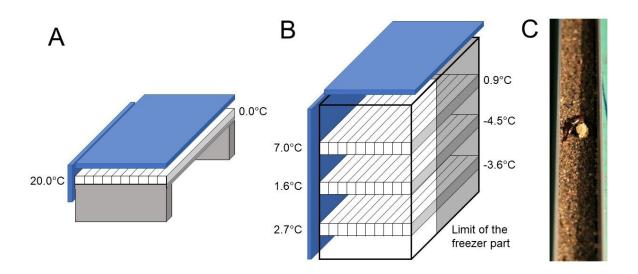


Figure 2 – Locations of Harvey Station (HNB, Canada; Blue) and St Johns (SJNL, Canada; Orange), and their monthly variation of temperatures recorded from 1970 to 2000. Dots depict mean monthly temperatures, with whiskers extending from minimum to maximum mean temperatures. These data were extracted from the WorldClim database.

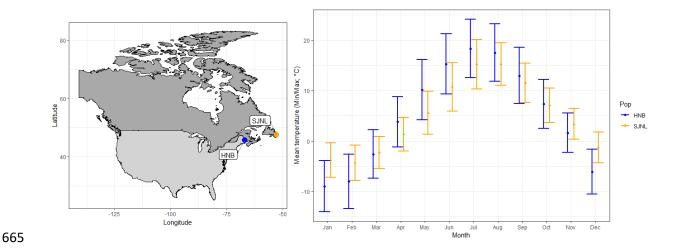


Figure 3 – Effect of population on location and reproduction until oviposition. (A) Maximum temperature range, (B) warmest and (C) coldest location at which females were observed during the 15 days preceding oviposition. (D) Location and (E) day at which females laid eggs, and (F) number of eggs produced. Box plots depict median (middle bar) and interquartile range (light bar), with whiskers extending to 1.5 times the interquartile range and dots representing jittered experimental values. ***P<0.001; ns P> 0.05. HNB: Harvey Station. SJNL: St Johns.

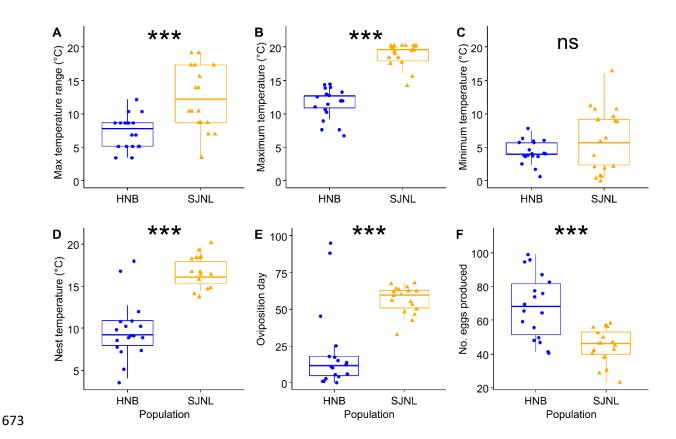


Figure 4 – Effect of population and temperature range on egg location during the 15 weeks following oviposition. Brackets indicate thermal ranges. Dashed grey lines indicate the location of mothers and eggs when the experiment was set up. The maximum temperature of each area is indicated with a red line, while its minimum temperature is provided between brackets. Grey dots are jittered experimental values for each clutch of eggs. Coloured dots are mean values ± SE per week. Exact Mann-Whitney tests to compare values of each week to the initial temperature: **P<0.01, *P<0.05. P-values corrected for multiple comparisons. HNB: Harvey Station. SJNL: St Johns.

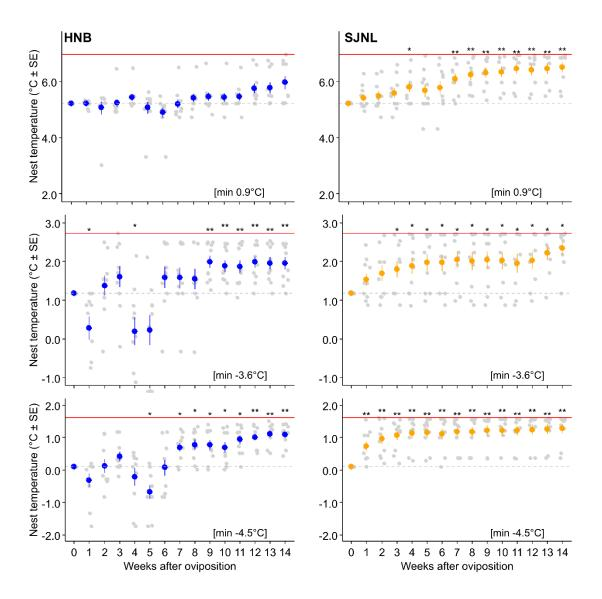
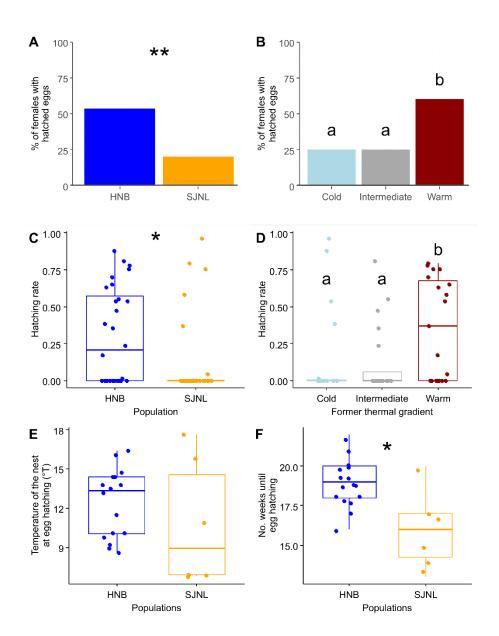


Figure 5 – Effect of population and temperature range on (A,B) the percentage of females with at least one hatched egg and (C,D) the egg hatching rate. Effect of population on the location of the eggs at the time of hatching (E) and the number of weeks between oviposition and egg hatching (F). Figures \mathbf{E} and \mathbf{F} involved females from the warmest range of temperature only, as their numbers were too limited in the other range of temperatures. Box plots depict median (middle bar) and interquartile range (light bar), with whiskers extending to 1.5 times the interquartile range and dots representing jittered experimental values. ns: P>0.05; *P<0.05; *P<0.05; *P<0.01; · p = 0.07. Different letters indicate P<0.05. HNB: Harvey Station. SJNL: St Johns.



695

696

697

698

699

700

701

702

703

704

705

706

707

708

709

710

711

712

713

714

715

Analyses of the genetic clades of F. auricularia

To determine whether HNB and SJNL females belonged to the same genetic clade (species) of the European earwig (Wirth et al. 1998; González-Miguéns et al. 2020), we analysed the Cytochrome Oxidase I (COI) gene of 6 females per population. This number of females is enough to robustly assess the origin of an entire population, as previous work demonstrated that the two species do not co-exist in the same population (Wirth et al. 1998; Guillet, Guiller, et al. 2000). Genomic DNA was extracted from whole individuals with the NucleoMag® Tissue kit (Macherey Nagel) following manufacturer instructions. The COI gene (658 bp) was amplified from each individual using routine barcoding primers LepF and LepR (Hajibabaei et al. 2006). PCR amplifications was performed with the DreamTag® PCR Master Mix Kit (Thermo Scientific) using an ESCO Swift Maxi® thermocycler with an initial denaturation step at 95°C (2 min) followed by 35 cycles at 95°C (45 sec), 52°C (60 sec) and 72°C (90 sec) and finally an extension step at 72°C (10 min). PCR products were purified, and Sanger sequenced in both direction using an ABI 3730XL sequencing system (Thermo Fisher Scientific) at Eurofins Genomics Company. Sequences obtained were corrected using Geneious® 9.1.8. The species status of each female was identified from NCBI databases using the BLAST tool (Altschul et al. 1990). The BLAST results were ranked by percent identity and the reference sequences with at least 100% identity to our sequences were used to assign the species status. All sequences obtained in this study have been submitted to GenBank; their accession numbers are OL512959 to OL512964 for the 6 HNB females and OL512965 to OL512970 for the 6 SJNL females. The COI analyses revealed that all (6/6) HNB females belonged to the species

"Forficula auricularia A" and all (6/6) SJNL females belonged to the species "Forficula auricularia B".

Figure S1 – Temperatures measured throughout the experiment in the thermoelectric plates (Blue circles) and climate cabinet (Orange squares, Green diamonds, and Grey triangles) as a function of distance from the coldest edges. In the thermal bridges, the linear regression connecting the measurements is y = 0.2889x - 0.3452. In the climate cabinet, the polynomial regressions connecting the measurements differed between the warmest (Orange square; $y = -0.0012x^2 + 0.1714x + 0.8747$), intermediate (Blue circle; $y = -0.0015x^2 + 0.1955x - 3.643$) and coldest (Grey triangles; $y = -0.0014x^2 + 0.1842x - 4.445$) temperature ranges.

